

by Kara Wetmore French & Carlee Besier


KATY HOMES



Feeling a bit adventurous lately? Looking for a home decoration project but don't know where to get started? Grab your hammer, nails, and paint and let's head into the bathroom. With glamorous light fixtures and classy granite counters, you can create a space that will be sure to make your neighbors green with envy.

Set Your Budget

A bathroom or powder room can offer a great starting point for anyone who's thinking about doing some redecorating in their home. The project can be made more manageable by looking at your budget and how you want to spend it. Do you really need that granite countertop, or could you be happy with a stylish laminate? Deborah Bautista, interior designer and owner of Tista's Home Furnishings, says to consider the value of your home when



determining how much to spend on such a project. "The remodeling should be proportional to the home's value," she says. Bautista also recommends you do your homework. "Always get references for whoever you use for remodeling. Be sure you speak with someone; don't just look at a website. Make a phone call. And always get two bids," she advises.

Plan and Execute


Bautista's plan for decorating and remodeling a bathroom, and for all other remodeling projects, is to plan ahead. "Make a list of things you would like to have. Stores will have sales and clearances, and even though you may not be ready to tackle the job right away, you can buy it at a lower price and set aside for future use." Take advantage of websites and use the internet for planning and researching. You can check prices online and find great deals on flooring, counter tops, and more.

Veronica Solomon, design consultant at Designs of the Interior, recommends using an interior decorator. "People tend to think that hiring a decorator is an expensive undertaking. But people will spend that money anyway and maybe make mistakes along the way. When you have a professional on your side, you have someone who has the same end result in mind and will see the project through," says Solomon.

Find Your Katy Style

Once you have the budget in mind, the sky's the limit. Do you want a relaxed bathroom with a comfortable ambiance, or do you want something that's really snazzy? It's important to look at the small things. Replacing knobs, towel racks, faucet fixtures and even adding a new coat of paint are low cost ways to revamp the room. "Painting is always an inexpensive way to get a new look. You put some paint on the wall and get a whole new room. It will make an immediate impact," says Solomon.

If you're looking for a big-budget overhaul of the bathroom, Bautista recommends updating the counter tops with granite, getting rid of builder-grade light fixtures, and replacing faucets. "Making these updates would totally change the look of the bathroom without ripping anything else out," says Bautista. Solomon suggests the addition of travertine tiles to add a touch of elegance to the floors and updating the cabinetry, either by replacing or using the faux paint technique to make the cabinets look like real wood.





Be Color Conscious

Painting and textures are very hot this year for a modern look. There are many different styles to choose from, from the simple traditional painting, to something much more complex, like faux painting or stenciling. Opting for neutral colors will give you the opportunity to change the color of accent pieces, giving you the freedom to also redecorate more often.

In a small powder room, Solomon and Bautista both suggest to lean toward the darker colors. "I really like the red, more on the spicy side, like burnt sienna or cayenne, or even chocolate," says Solomon. "I also like Robin's egg blue, which isn't dark, but is a trend right now." She also says that the powder room is one place you can do the unexpected, such as a not-so-typical wallpaper or a fun paint job.

If you're looking to jazz up your master bathroom, Solomon says to be aware of the colors in your master bedroom. "Your master bedroom and bathroom should be treated as a suite, so always make sure the colors flow, not necessarily the same fabrics, but same colors."

Finishing Touches

Every bathroom needs accessories, and there are some great ones to add some snazz to your sink. Look for wrought iron faucets and other stylish accessories to add major finishing touches. Bautista suggests the addition of art, floral arrangements, rugs, and decorator towels. In the powder room, an ornate mirror will often

be the focal piece that can tie everything together.

Water-Friendly Fixtures

Here's one more thing to keep in mind. The toilets of today offer you many ways to be earth friendly and use less water. You never knew that redoing your powder room could benefit the environment, did you? Look for sleek modern styles that offer water savings and quiet flushing abilities. Everybody likes a quiet potty!

The **`Bottom'** Line

Whether you elect to decorate your bathroom yourself, or let the decorating professionals handle the job, a revamped bathroom or powder room is a project that can be done within any budget and is sure to add value and happiness to your home. **KM**

KARA WETMORE FRENCH is in the process of redecorating her powder room and expects to be done around 2011.

CARLEE BESIER is a new homeowner and can't wait to finish decorating her house.

56 • KATY MAGAZINE Visit KatyMagazine.com for Katy jobs, events, news and more.

CUSTOM WINDOW TREATMENTS • EXTENSIVE FURNITURE SELECTION • LIGHTING & ACCESSORIES



DESIGN THAT REFLECTS YOUR STYLE · PROFESSIONAL SERVICES THAT COMPLEMENT YOUR LIFE

Desire. Design. Accomplish. In collaboration with your dreams, DOTI[®] can design a room or an entire home that reflects your style. Then we complete every detail for you. Your Style... for every life is uniquely designed. Visit us today for an inspiring DOTI experience.

DOTI® Katy, Texas # 23501 Cinco Ranch Blvd., Suite C140 # Katy, Texas 77494 # 281-347-3684 # www.dotikaty.com # katy@doti.com Each DOTI® store is independently owned and operated.

CUSTOM DESIGNED POOLS SPAS, RENOVATIONS AND LANDSCAPING

Ask About Our New Outdoor Living Line

NEW SHOWROOM OPENING SOON 3510 Greenbusch Rd. (at Westheimer Pkwy)




See Our Photo Gallery at www.sunsetpoolsinc.com

SUNSEF POOLS

(281) 693-4896





We'll come to you with custom design products to fit your style and budget.

Window Treatments • Furniture Floor & Wall Coverings • Lighting Accessories

From concept to completion, we do it all!

Call for your complimentary consultation.

Martha Gray Owner, Decorator

281.855.1800

Serving Katy & Houston areas since 1987



58 • KATY MAGAZINE Visit KatyMagazine.com for Katy jobs, events, news and mo





GET STARTED TODAY

There are numerous businesses that can aide in your bathroom home improvement. Only a few are listed here. For a complete listing, visit our website at KatyMagazine. com and click on 'Interior Design' or 'Home Services'.

Designs of the Interior

See ad pg. 57 23501 Cinco Ranch Blvd. • 281-313-3684

Interiors by Decorating Den See ad pg. 58 Martha Gray • 281-85-1800

Tista's Home Furnishings See ad pg. 55 403 W. Grand Pkwy. • 281-347-5289

Custom Window Designs See ad pg. 94

281-395-6090



Simply Compare.

Value • Pricing • Features and Upgrades • Quality Construction

Lennar, one of America's leading builders of quality homes since 1954.





Houston Homes from the \$100s - \$280s.

5140s - 5250s

28. FAIRFIELD

10. AUBURN LAKES ^{\$}190s - ^{\$}270s 12. BAY COLONY WEST

^{\$}120s - ^{\$}180s 13. BAY RIVER COLONY ^{\$}110s - ^{\$}130s

14. BAYOU LAKES Closeout \$200s - \$250s

15. BRITTANY LAKES 5150s - 5190s

16. BRUNSWICK ⁵110s - ⁵150s 18. SUMMER SAGE AT CINCO RANCH

⁵160s - ⁵200s 20. CLEARVIEW VILLAGE

⁵110s - ⁵190s 21.COLLEGE PLACE ⁵120s - ⁵190s

22. CREEKSIDE ^{\$}200s - ^{\$}220s 23. CYPRESS TERRACE

⁵110s - ⁵130s 25. DEERBROOK ESTATES

\$1005 - \$1705 26.DELANY COVE

\$140s - \$170s 27.EAGLE SPRINGS

5170s - 5270s

29. FOREST CROSSING ⁵110s - ⁵130s 30. GLEN ABBEY ⁵100s - ⁵130s 31. GOSLING PINES ⁵130s - ⁵160s 32. GRAYSTONE HILLS ⁵190s - ⁵260s 33. GREAT OAKS ⁵140s - ⁵180s 34. HIDDEN CREEK ⁵100s - ⁵150s 35. HIDDEN MEADOW ⁵110s - ⁵150s 36. HIDDEN MEADOW ⁵110s - ⁵150s 36. HIDDEN MEADOW ⁵110s - ⁵150s ⁵140S - ⁵150s ⁵110S - ⁵150s ⁵140S - ⁵150s ⁵150S - ⁵150S ⁵110S - ⁵150S ⁵150S - ⁵150S - ⁵150S ⁵150S - ⁵150S - ⁵150S - ⁵150S ⁵150S - ⁵15

36. HIGHLAND CREEK RANCH ^{\$}120s - ^{\$}140s 37. KINGDOM HEIGHTS ^{\$}160s - ^{\$}200s

38. LAKECREST \$140s - \$190s 39. LAKEMONT

^{\$}150s - ^{\$}200s 40. LAKES OF AVALON ^{\$}170s - ^{\$}240s

42. LAUREL PLACE ⁵130s - ⁵150s 43. MEADOWVIEW FARMS ⁵110s - ⁵140s 46. OAKHURST ⁵150s - ⁵250s 47. PINE TRACE VILLAGE ³140s - ⁵160s 48. SADDLEBROOK ⁵140s - ⁵200s 49. TWIN LAKES

44. MT. ROYAL VILLAGE

\$110s - \$160s

\$130s - \$200s

45. OAKCREST

49. TWIN LAKES ⁵140s - ⁵180s 50. SAN PABLO

⁵120s - ⁵140s 51. SEVEN MEADOWS

\$240s - \$260s 52. SPRING TRAILS

⁵220s - ⁵250s 53. STONEFIELD ⁵100s - ⁵110s

\$100s - \$110s 54. SUMMERWOOD

⁵240s - ⁵270s 55. IMPERIAL OAKS ⁵150s - ⁵190s

⁵150s - ⁵190s 56. VILLAS AT RED BLUFF

From the \$120s 57. WALNUT CREEK \$100s - \$130s

58. WINFIELD LAKES \$130s - \$150s

1-866-467-0211

Enter 2-digit Community Code

Prices and features subject to change without notice. See a Lennar New Home Consultant for further information. Copyright © 2008 Lennar Corporation. Lennar and the Lennar logo are service marks of Lennar Corporation and/or its subsidiaries. 3/08